

# THE BMW 1 SERIES.





18 Highlights



**20** Worlds of colour



**24** Wheels and tyres / BMW M Performance Parts




ALL BMW MODELS IN ONE APP.

DOWNLOAD THE **BMW Products** APP NOW AND DISCOVER THE PLEASURE OF DRIVING.



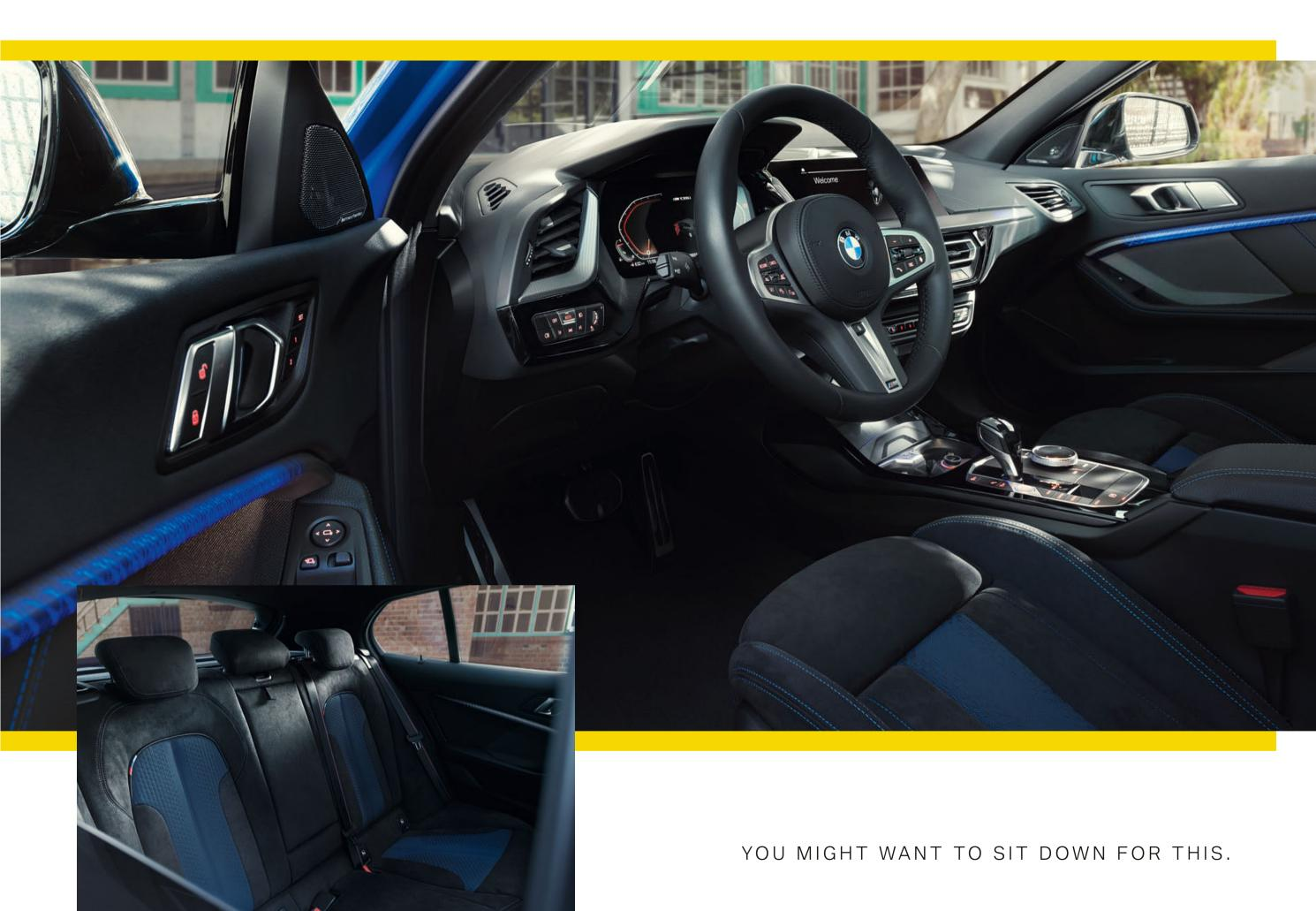















218 District Control TO ESTA

CONNECTIONS ARE EVERYTHING.







Discover even more with the new BMW Brochures app. Available now, for your smartphone and tablet.

■ Standard equipment □ Optional equipment



☐ The M Sport package gives the vehicle an even sportier touch. In addition to an appearance sharpened by many details in the exterior and interior, the M sports package guarantees an increase in driving pleasure. The M Sport suspension and the M Aerodynamics package for example noticeably optimise the driving dynamics.



☐ The M sports seats\* with integrated headrests, deep sitting surface and high side and backrest bolsters offer the driver and front passenger improved support, even in fast turns. In addition, the seat can be adjusted to your individual body size thanks to the integrated backrest width adjustment.



■ Its striking appearance and technical details make the BMW 128ti a particularly sporty representative of the model range. Matching its striking model-specific design elements, its petrol engine with BMW TwinPower Turbo technology and the differential lock on the front axle ensure driving dynamics of the highest standard.



☐ When open, the Panorama glass roof provides a great deal of fresh air. Closed, it creates a bright, light-flooded atmosphere in the interior. It opens and closes completely automatically at the push of a button or with the vehicle key and is equipped with slide and lift functions, a roller sunblind and wind deflector.



☐ The BMW Live Cockpit Professional with navigation function includes two high-quality displays consisting of a high-resolution 10.25" Control Display that can be operated by touch and a fully digital 10.25" instrument display. The BMW Operating System 7 can also be operated via the iDrive Touch Controller.



☐ Interior trim finishers
'Illuminated Boston' with 'Mesh'
accent on the instrument panel
and door panel.\*



☐ The M Sport suspension is set approximately 10 mm lower and features more athletic settings.




☐ Adaptive LED headlights with low-beam and high-beam headlights include LED turn indicators and Adaptive headlights.



☐ Complementary to the iDrive Touch Controller, BMW Gesture Control\* allows for specified functions to be controlled with gestures.



☐ The large, full-colour BMW Head-Up Display¹,\* projects information relevant to the journey directly into the driver's field of vision.



☐ Wouldn't it be incredible if your BMW was also your personal vehicle expert? Communicate with your vehicle using the BMW Intelligent Personal Assistant\*. Say natural commands to operate numerous vehicle functions. It can also explain topics about your vehicle and helps you to get to know your BMW even better.



☐ The safety package Driving Assistant<sup>2,\*</sup> includes the camera-based systems front collision warning with braking function, Speed Limit Assist incl. Speed Limit Info with No-overtaking indicator with preview and Lane Departure Warning. Additionally, the radar-based equipment includes Crossing traffic warning rear, Lane Change Warning and Rear collision warning.



☐ The Reversing Assistant\* stores the last 50 m of the driven path in forward travel up to 35 km/h, so that it can be retracted if required. You are relieved of the steering work and can concentrate on monitoring the vehicle environment.


Some ConnectedDrive Services may differ between countries. Please consult your local BMW partner for more information.

<sup>&</sup>lt;sup>1</sup> The information in the BMW Head-Up Display is not fully visible when viewed through polarised sunglasses. Content shown will depend on the equipment options chosen. Further optional equipment is required to display specific items.


<sup>\*</sup>The availability of some equipment features and functions depends on engine variants or additional options. The market and production availability may vary. You can find detailed information about terms, standard and optional equipment at www.bmw.com or at your BMW Partner.

Discover even more with the new BMW Brochures app. Available now, for your smartphone and tablet.

■ Standard equipment □ Optional equipment









#### M SPORT PACKAGE



**BMW INDIVIDUAL** 



☐ BMW Individual C3N Storm Bay metallic<sup>3</sup>

 $\hfill\square$  BMW Individual special paintwork Frozen Pure Grey metallic5,\*

[ BMW Individual paintwork] Further BMW Individual customer colour requests are available on enquiry. Please discuss your preferred colour choices with your BMW partner or in your dealership.

<sup>[</sup>Colour samples] These colour samples are intended as an initial guide to the colours and materials available for your BMW. However, experience has shown that printed versions of paint, upholstery and interior trim colours cannot in all cases faithfully reproduce the appearance of the original colour. Please discuss your preferred colour choices with your BMW partner or in your dealership. There you can also see original samples and be assisted with special requests.

<sup>\*</sup> The availability of some equipment features and functions depends on engine variants or additional options. The market and production availability may vary. You can find detailed information about terms, standard and optional equipment at www.bmw.com or at your

Available as standard with the M Sport package and M135i xDrive.
 Not available with the M Sport package and M135i xDrive.
 Optionally also available with the M Sport package and M135i xDrive.
 Exclusively available with the M Sport package and M135i xDrive.
 Expected to be available from 11/21.

INTERIOR COLOURS.

Discover even more with the new BMW Brochures app. Available now, for your smartphone and tablet.

INTERIOR TRIM FINISHERS CLOTH **LEATHER** Available with Available with Available with Leather 'Dakota' PDSW with perforations Black Interior trim finishers Quartz Silver matt, grained.\* Cloth 'Grid' EGAT Anthracite\*  $\square$  Base ■ Luxury Line ☐ Sport Line
☐ M Sport package Cloth 'Trigon' HLSW Alcantara Black, Blue highlight\* Interior trim finishers 'Illuminated Boston' with 'Mesh' accent ■ M Sport package ☐ M Sport package Leather 'Dakota' PDN4 with perforations Black, ■ Luxury Line
■ Sport Line
■ M Sport package Blue highlight on the instrument panel and door panel. Leather Dakota PDFM with ☐Base Interior trim finishers Luxury Line 'Illuminated Berlin' with 'High Matt' ■ Luxury Line ☐ Sport Line
☐ M Sport package perforations Magma Red, Grey highlight\* Sport Line
M Sport package accent on the instrument panel and door panel. CLOTH-SENSATEC COMBINATION Available with Cloth 'Trigon' KKSW Sensatec Black\* ■ M Sport package □Base Leather 'Dakota' □Base Interior trim finishers 'Illuminated Nice' with 'Hexanja' accent on the ■ Luxury Line
□ Sport Line PDMY with perforations Mocha\* Luxury Line
Sport Line ☐ M Sport package ■ M Sport package instrument panel and door panel. Cloth/Sensatec Interior trim finishers 'Illuminated
Brooklyn' with
'Triangle' accent on
the instrument panel
and door panel. ■ Sport Line ■ Luxury Line combination KFL1 Anthracite, accent Grey\* ■ Sport Line
■ M Sport package Cloth/Sensatec ■ Sport Line combination KFIX Anthracite, accent Orange **M HEADLINER** Available with Cloth/Sensatec combination KFL3 Black, accent Red¹,\* □ Base M anthracite ☐ Luxury Line
☐ Sport Line
■ M Sport package headliner: Headliner and body pillar trim panels feature Anthracite cloth.

■ Standard equipment □ Optional equipment

<sup>&</sup>lt;sup>1</sup> Exclusively available for 128ti. Please note that even normal long- or short-term use can lead to unrecoverable

## WHEELS AND TYRES.

Discover even more with the new BMW Brochures app. Available now, for your smartphone and tablet.



☐ 17" light alloy wheels Multi-spoke style 546 Reflex Silver metallic, gloss-lathed, wheel size 7.5J x 17 with 225/45 R17 tyres.\*



☐ 17" light alloy wheels Multi-spoke style 547 Ferric Grey metallic, gloss-lathed, wheel size 7.5J x 17 with 225/45 R17 tyres.1



☐ 17" light alloy wheels Double-spoke style 548 Bicolour Orbit Grey metallic, gloss-lathed, 7.5J x 17 with 225/45 R17 tyres.



☐ 17" light alloy wheels Double-spoke style 549 Orbit Grey metallic, gloss-lathed, 7.5J x 17 with 225/45 R17 tyres.2



☐ 17" M light alloy wheels Double-spoke style 550 M Bicolour Ferric Grey metallic, gloss-lathed, wheel size 7.5J x 17 with 225/45 R17 tyres.3



☐ 18" light alloy wheels Multi-spoke style 488 Bicolour Orbit Grey metallic, gloss-lathed, wheel size 8J x 18 with 225/40 R18 tyres.\*



☐ 18" M light alloy wheels V-spoke style 554 M Orbit Grey metallic, 8J x 18 with 225/40 R18 tyres.5



■ 18" M light alloy wheels Double-spoke style 556 M Bicolour Cerium Grey matt, gloss-lathed, wheel size 8J x 18 with 225/40 R18 tyres.4



☐ 18" M light alloy wheels Double-spoke style 819 M Bicolour Orbit Grey metallic, gloss-lathed, wheel size 8J x 18 with 225/40 R18 tyres.3



☐ 18" M light alloy wheels Y-spoke style 553 M Bicolour Orbit Grey metallic with performance tyres, gloss-lathed, wheel size 8J x 18 with 225/40 R18 tyres.6,\*



☐ 19" M light alloy wheels Double-spoke style 552 M Bicolour Jet Black, gloss-lathed, wheel size 8J x 19 with 235/35 R19 tyres.5,\*



☐ 19" M light alloy wheels V-spoke style 557 M Bicolour Cerium Grey metallic, wheel size 8J x 19 with 235/35 R19 tyres.4

## BMW M PERFORMANCE PARTS.

■ Standard equipment □ Optional equipment ○ Accessories

Equipment 24 | 25



## **II**M PERFORMANCE PARTS



O Moving design. The M Performance roof spoiler is made of PUR in Black high-gloss, an elegantly athletic accent for the rear of the vehicle. At the same time, it contributes to optimised aerodynamics. The spoiler is perfectly tailored to the vehicle design and can be painted in the body colour.



O The striking exterior mirror cap in a new, unique carbonfibre look underlines the vehicle's high-tech character, adding an individual athletic touch.



O Gripping facts: The steering wheel with Alcantara-lined grip area provides excellent feel and grip for a sportier steering feel.



O For a shiny, athletic look: The M Performance front splitter in black high-gloss provides optimum aerodynamics and highlights the vehicle's masculine appearance in a highly exclusive manner. A unique motorsport look for anybody who refuses to compromise.



O The rear diffuser with new carbon-fibre look creates an even more modern appearance and makes the vehicle's sporty look even more impressive.



O Weight-optimised 19" M Performance light alloy wheels Double-spoke style 555 M in Bicolor Jet Black matt, gloss-lathed. TPMS summer complete wheel set.

<sup>&</sup>lt;sup>1</sup> Only available in conjunction with Luxury Line <sup>2</sup> Only available in conjunction with Sport Line.

Only available in conjunction with M Sport package.
 Exclusively available for M135i xDrive.
 Only available in conjunction with M Sport package and M135i xDrive.
 Exclusively available for 128ti.

<sup>\*</sup>The availability of some equipment features and functions depends on engine variants or additional options. The market and production availability may vary. You can find detailed information about terms, standard and optional equipment at www.bmw.com or at your

TECHNICAL DATA. Technical data 26 l 27

Weight						
Unladen weight EU (xDrive) <sup>1</sup>	kg	1395 [1415]	1365 [1395]	[1465]	[1520]	([1600])
Max. permissible weight (xDrive)	kg	1850 [1870]	1845 [1870]	[1920]	[2000]	([2085])
Permitted load (xDrive)	kg	530 [530]	555 [550]	[530]	[555]	([560])
Permitted trailer load, unbraked (xDrive) <sup>2</sup>	kg	695 [705]	680 [695]	[730]	-	-
Permitted trailer load, braked, max. 12% gradient/max. 8% gradient (xDrive) <sup>2</sup>	kg	1100/1100 [1100/1100]	1300/1300 [1300/1300]	[1300/1300]	=	-
Luggage capacity	I	380-1200	380-1200	380-1200	380-1200	380-1200

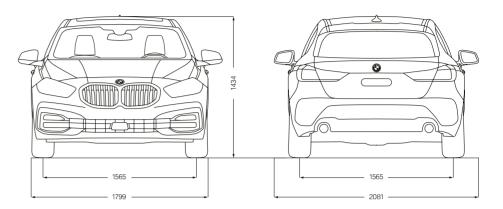
	BMW TwinPower Turbo engine <sup>3</sup>						
ĺ	Cylinders/valves		3/4	3/4	4/4	4/4	4/4
ĺ	Capacity	cm <sup>3</sup>	1499	1499	1998	1998	1998
	Max. output/engine speed	kW (hp)/ rpm	80 (109)/ 4300-6500	100 (136)/ 4500-6500	131 (178) <sup>6</sup> / 5000-5500	195 (265)/ 4750-6500	225 (306)/ 5000-6250
	Max. torque/engine speed	Nm/rpm	190/ 1380-3800	220/ 1500-4100	280/ 1350-4200	400/ 1750-4500	450/ 1800-4500

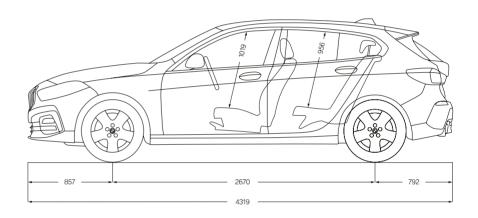
Power transmission					
Type of drive (xDrive)	Front-wheel	Front-wheel	Front-wheel	Front-wheel	(all-wheel)
Standard transmission (xDrive)	6-speed manual	6-speed manual	7-speed Steptronic with double clutch	8-speed Steptronic Sport	(8-speed Steptronic Sport)

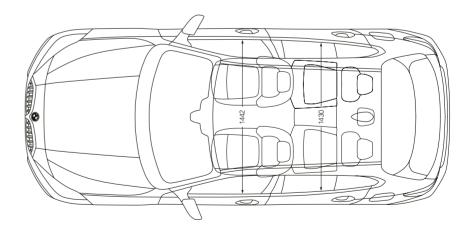
Driving performance						
Top speed (xDrive)	km/h	200 [200]	213 [213]	[235]	[250] <sup>5</sup>	([250])5
Acceleration 0-100 km/h (xDrive)	S	10.6 [10.6]	8.9 [8.8]	[7.0]	[6.1]	([4.7-4.8])

Consumption <sup>3,4</sup> – All engines conform to the EU6 standard						
Low (xDrive)	l/100 km	7.9-8.3 [7.9-8.4]	7.7-8.3 [8.1-8.6]	[9.2]	[9.8-10.2]	([10.2-10.7])
Medium (xDrive)	l/100 km	5.7-6.4 [5.6-6.3]	5.6-6.3 [5.5-6.2]	[6.0-6.7]	[6.8-7.3]	([7.3-7.8])
High (xDrive)	l/100 km	4.9-5.7 [4.9-5.8]	4.9-5.7 [4.8-5.6]	[5.0-5.7]	[5.8-6.4]	([6.2-6.7])
Maximum value (xDrive)	l/100 km	5.5-6.6 [5.9-6.9]	5.7-6.6 [5.6-6.6]	[5.7-6.7]	[6.7-7.4]	([7.2-7.7])
Combined (xDrive)	l/100 km	5.7-6.5 [5.8-6.6]	5.7-6.5 [5.7-6.5]	[6.0-6.7]	[6.9-7.5]	([7.3-7.8])
Exhaust emission standard (type-certified)		EU6d	EU6d	EU6d	EU6d	EU6d
Combined CO <sub>2</sub> emissions (xDrive)	g/km	129-148 [132-151]	129-147 [129-147]	[137-153]	[157-170]	([167–178])
Tank capacity, approx.	Ī	42	42	50	50	50

Wheels/tyres					
Tyre dimensions	205/55 R16 W	205/55 R16 W	225/45 R17 Y	225/40 R18 Y	225/40 R18 Y
Wheel size	7J x 16	7J x 16	7.5J x 17	8J x 18	8J x 18
Material	Light alloy				







The dimensions in the technical drawing are in millimetres and may vary depending on the model and equipment.

The figures for performance, fuel consumption and CO2 emissions refer to vehicles with standard transmission. Figures in [] are for vehicles with Steptronic transmission.

- The EC unladen weight refers to a vehicle with standard equipment and does not include any optional extras. The unladen weight includes a 90% full tank and a driver weight of 75 kg. Optional equipment may affect the weight of the vehicle, the payload and the top speed if the selected equipment has an impact on the vehicle's aerodynamics.

  The actual total weight of the trailer must not exceed the maximum permitted trailer load, taking into account the maximum tow bar download.

  Performance data of petrol engines apply to vehicles using RON 98 fuel. Fuel consumption data apply to vehicles using reference fuels in accordance with EU Regulation 2007/7115. Unleaded RON 91 and higher with a maximum ethanol content of 10% (E10) may also be used. BMW recommends RON 95 super unleaded petrol.

  Official data for fuel consumption and CO<sub>2</sub> emissions was determined in accordance with the prescribed measuring procedure and corresponds to European Regulation (EC) 715/2007 in the applicable version. For ranges, data determined as per WLTP takes into account any optional equipment (available on the German market in this case). For vehicles that have been newly type approved since 1 January 2021, only the official data according to WLTP exists. For more information about NEDC and WLTP measuring procedures visit wwww.hmw.com/with procedures visit www.bmw.com/wltp
- Depending on the environmental conditions, a temporary peak performance is provided, which can be approx. 10% higher than the rated output. Peak performance duration increases with decreasing ambient temperature (at +25°C approx. 5 s, at -20°C approx. 40 s).







# ALL BMW MODELS IN ONE APP.

DOWNLOAD THE **BMW Products** APP NOW AND DISCOVER THE PLEASURE OF DRIVING.

#### BMW M135i xDrive:

M TwinPower Turbo 4-cylinder petrol engine, 225 kW (306 hp), 19" M light alloy wheels V-spoke style 557 M Cerium Grey matt, gloss-lathed, exterior colour in M Misano Blue Metallic, M Sport seats in Trigon/Alcantara Black fabric, Illuminated Boston interior trim.

The models illustrated in this medium show the equipment and configuration options (standard and optional) for vehicles produced by BMW AG for the German market. Alterations in standard and optional equipment and the configurations available for the different models, as described in this medium, may occur after 03/19/2021, the editorial deadline for this app, or according to the specific requirements of other member states of the European Union. Your local BMW Partner is available to provide further details. Subject to change in design and equipment.

Of course, each vehicle is designed for economical recycling after its long-running life. You can find more information regarding your end-of-life vehicle on our website **www.bmw.de/recycling**© BMW AG, Munich, Germany. Not to be reproduced wholly or in part without prior written permission of BMW AG, Munich.